

STANDARD FEATURES

- Width customizable up to 72"
- Solid one-piece cast marble
- Durable gel coat surface
- Pre-leveled-rests on subfloor
- Extremely sanitary
- Will not mold or mildew
- Easy to install

MODEL

CSI NUMBER

- Maintenance-free
- Manufactured in the U.S.A.
- Trench drain with removable cover for easy cleaning
- Recommended: add Shower Pan Liners to protect pans during construction

TECHNICAL SPECIFICATIONS

APPLICATIONS

 Hospitality | Multifamily | Senior Living | Student Housing | Military Housing

Adjustable Length

ITEM NUMBER

• TD-38-ADJ-72-OS-SF



	, , ,
PAN SIZE	38" d x up to 72" w max
MATERIAL	Cast Marble
FLOOR PATTERN	Traditional
FINISH	Matte, Textured, Non-Slip
BACKWALL	Up to 72 1/8"
SIDE WALLS	38 1/16"
DRAIN LOCATION	Offset - (specify left or right)
CENTER OF DRAIN MEASURES	14 1/4" from backwall, 4 1/8" from side wall
DIMENSIONS	NOTE: Finished product dimensions may vary +/- 1/8" from drawings
DRAIN OPENING	3 1/4"
TRENCH WIDTH	4 3/4"
DRAIN COVER	27"
FLANGE	~4" on side and backwall - attached at factory
FRONT CURB	Integral, 3 1/4 " w x 3" h
WEIGHT	Variable by size
STANDARD	Mincey Classic™
SLOPE	Pan is sloped toward the





CONTACT OUR SALES STAFF

M-F: 8:00 am - 5:00 pm Eastern

770-532-0451



WE'RE HERE TO HELP

Request a product sample, color sample or get a quote.

sales@minceymarble.com samples@minceymarble.com

drain at 2%

22 42 23



COLORS	
ALMOND	7800
BONE	7670
CREAM	7400
IVORY	7300
WHITE	2250
LIGHT GRAY	7256
PUTTY	7000

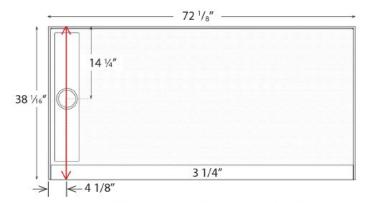
SPECIAL NOTES

- Standards and Ratings:
- CSA B45-5/IAPMO Z124-2011
- MAS Certified Green. Compliant with ANSI/BIFMA X7.1 Standard
- ANSI A137.1 (average rating of 0.65)
- ANSI A326.3 (average rating of 0.72)
- ANSI/NFSI B101.3 (average rating of 0.66)
- Suggested Drains:
- Sioux Chief Mfg. model: 825-2P PVC
- Oatey part number: 42045 PVC
- Oatey part number: 42150 Brass
- NOTE: Finished product dimensions may vary +/- 1/8" from drawings
- NOTE: Drain is not included with pan



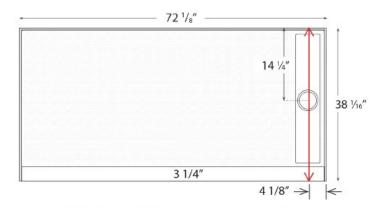
TD-38-ADJ-72"-OS/SF-L

Drain Detail:



Finished product dimensions may vary by +/1/8" from drawings.

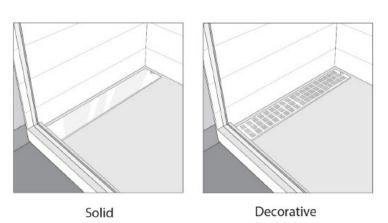
TD-38-ADJ-72"-OS/R



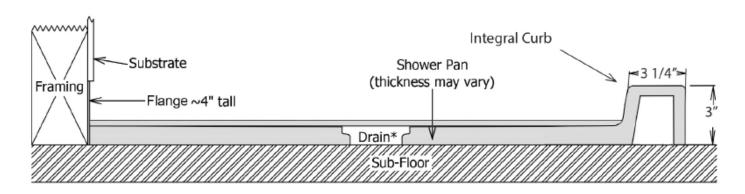
Finished product dimensions may vary by +/1/8" from drawings.

4" Flange Attached at Factory Attached at Factory 4" Flange Attached at Factory Integral 3" Curb

Drain Cover Options



Approx. $\frac{1}{4}$ to $\frac{3}{8}$. Approx. $\frac{3}{8}$ to $\frac{1}{2}$. Approx. $\frac{3}{8}$ to $\frac{1}{2}$. Approx. $\frac{3}{8}$ to $\frac{1}{2}$ an additional charge, Powder Coating options are available. Please contact our sales associates for more information.



Revision: 08/2023