

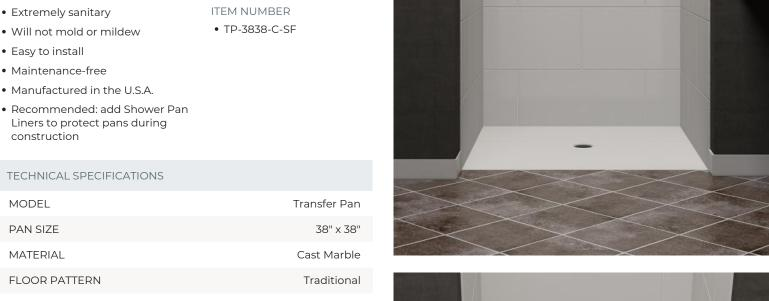
STANDARD FEATURES

- Solid one-piece cast marble
- Durable gel coat surface
- Pre-leveled-rests on subfloor

- Liners to protect pans during construction

APPLICATIONS

• Hospitality | Multifamily | Senior Living | Student Housing | Military Housing





| COLORS | |
|--------|------|
| ALMOND | 7800 |
| BONE | 7670 |
| CREAM | 7400 |



CONTACT OUR SALES STAFF

770-532-0451

M-F: 8:00 am - 5:00 pm

Eastern



WE'RE HERE TO HELP

Request a product sample, color sample or get a quote.

sales@minceymarble.com samples@minceymarble.com



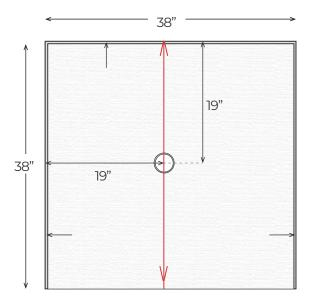
| IVORY | 7300 |
|------------|------|
| WHITE | 2250 |
| LIGHT GRAY | 7256 |
| PUTTY | 7000 |

SPECIAL NOTES

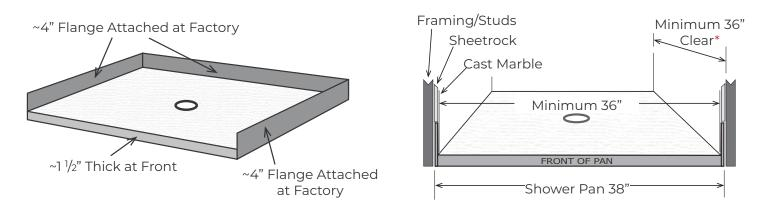
- Standards and Ratings:
- CSA B45-5/IAPMO Z124-2011
- MAS Certified Green. Compliant with ANSI/BIFMA X7.1 Standard
- ANSI A137.1 (average rating of 0.65)
- ANSI A326.3 (average rating of 0.72)
- ANSI/NFSI B101.3 (average rating of 0.66)
- Suggested Drains:
- Sioux Chief Mfg. model: 825-2P PVC
- Oatey part number: 42045 PVC
- Oatey part number: 42150 Brass
- NOTE: Finished product dimensions may vary +/- 1/8" from drawings
- NOTE: Drain is not included with pan
- Brief Description: A transfer pan has minimum inside finished dimensions of 36" x 36". The entrance must be flush with the entry floor, just like a roll-in pan. The shower must also have a fold down seat. It can then be used by someone in a wheelchair who wants the ability to roll up to the shower and transfer over to the seat in the shower.



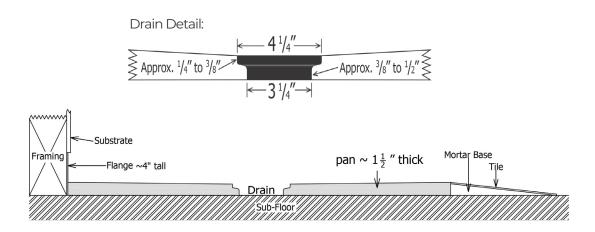
TP-3838-C-SF



Finished product dimensions may vary by +/- 1/8" from drawings.



Note The ADA code requires the finished opening of a transfer pan to measure a minimum of 36" left to right and 36" front to back. The entrance must be flush with the entry floor, just like a roll-in pan.



REV: 11.05.21