# **PRODUCT SPECIFICATIONS** SP-3460: 34 x 60 Renovation Shower Pan

### STANDARD FEATURES

- Optimal for tub-to-shower conversions - drain is in the same place as a typical tub drain
- Solid one-piece cast marble
- Durable gel coat surface
- Pre-leveled-rests on subfloor
- Extremely sanitary
- Will not mold or mildew
- Easy to install
- Maintenance-free
- Manufactured in the U.S.A.
- Recommended: add Shower Pan Liners to protect pans during construction

## TECHNICAL SPECIFICATIONS


MODEL	Offset Drain Pan
PAN SIZE	34" x 60"
MATERIAL	Cast Marble
FLOOR PATTERN	Traditional
FINISH	Matte, Textured, Non-Slip
BACKWALL	59 7/8"
SIDE WALLS	33 7/8"
DRAIN LOCATION	Offset - Specify Left or Right
CENTER OF DRAIN MEASURES	14 3/16" from backwall, 8 3/8" from side wall
DIMENSIONS	NOTE: Finished product dimensions may vary +/- 1/8" from drawings
DRAIN OPENING	3 1/4"
FRONT CURB	Integral, 3 3/8" w x 3" h
FLANGE	l" on side and backwalls - attached at factory
WEIGHT	~230
STANDARD	Mincey Classic™
SLOPE	Pan is sloped toward the drain at 2%
CSI NUMBER	22 42 23



- Designed for use in New Construction and Renovation Projects
- Hospitality | Multifamily | Senior Living | Student Housing | Military Housing

## ITEM NUMBER

• SP-3460-OS-SF-RENO







#### WE'RE HERE TO HELP

Request a product sample, color sample or get a quote.

sales@minceymarble.com samples@minceymarble.com



**CONTACT OUR SALES STAFF** 

M-F: 8:00 am - 5:00 pm

Eastern

770-532-0451



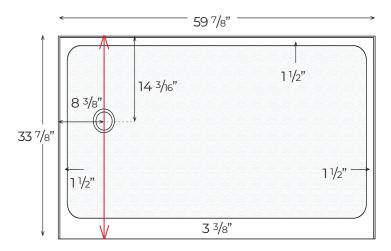
COLORS	
ALMOND	7800
BONE	7670
CREAM	7400
IVORY	7300
WHITE	2250
LIGHT GRAY	7256
PUTTY	7000

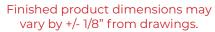
SPECIAL NOTES

- Standards and Ratings:
- CSA B45-5/IAPMO Z124-2011
- MAS Certified Green. Compliant with ANSI/BIFMA X7.1 Standard
- ANSI A137.1 (average rating of 0.65)
- ANSI A326.3 (average rating of 0.72)
- ANSI/NFSI B101.3 (average rating of 0.66)
- Suggested Drains:
- Sioux Chief Mfg. model: 825-2P PVC
- Oatey part number: 42045 PVC
- Oatey part number: 42150 Brass
- NOTE: Finished product dimensions may vary +/- 1/8" from drawings
- NOTE: Drain is not included with pan

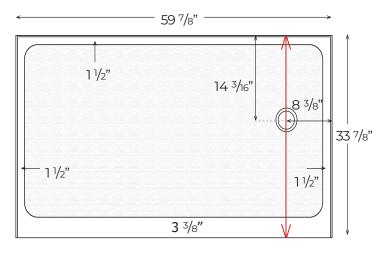


## SP-3460-OS/SF-L-RENO

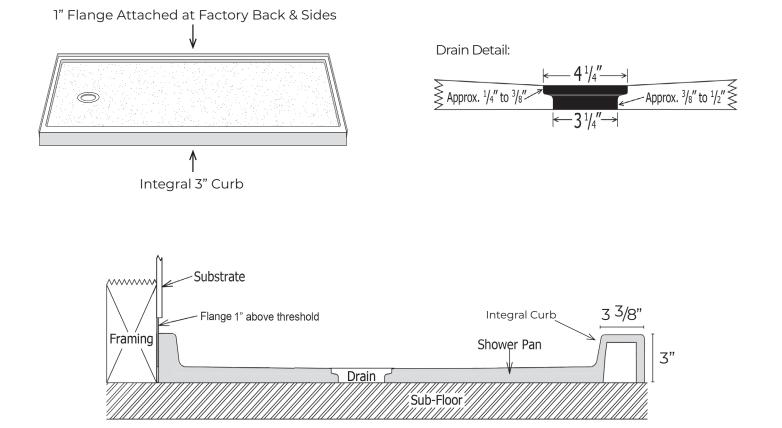




#### SP-3460-OS/SF-R-RENO







## **REV:** 11.04.21