#### STANDARD FEATURES

- Solid one-piece cast marble
- Durable gel coat surface
- Pre-leveled-rests on subfloor
- Extremely sanitary
- Will not mold or mildew
- Easy to install

BONE

CREAM

**IVORY** 

- Maintenance-free
- Manufactured in the U.S.A.
- Recommended: add Shower Pan Liners to protect pans during construction

## TECHNICAL SPECIFICATIONS

MODEL	Center Drain Pan
PAN SIZE	32" x 60"
MATERIAL	Cast Marble
FLOOR PATTERN	Traditional
FINISH	Matte, Textured, Non-Slip
BACKWALL	59 3/4"
SIDE WALLS	31 7/8"
DRAIN LOCATION	Center
CENTER OF DRAIN MEASURES	15" from backwall
DIMENSIONS	NOTE: Finished product dimensions may vary +/- 1/8" from drawings
DRAIN OPENING	3 1/4"
FLANGE	l" on side and back walls - attached at factory
FRONT CURB	Integral - 3" w x 3" h
STANDARD	Mincey Classic™
SLOPE	Pan is sloped toward the drain at 2%
CSI NUMBER	22 42 23
COLORS	
ALMOND	7800









### WE'RE HERE TO HELP

Request a product sample, color sample or get a quote.

sales@minceymarble.com samples@minceymarble.com



www.mincevmarble.com •	1940 New Harvest Road	٠	Gainesville. GA 30507	٠	Copyright © 2000 Mincey Marble Manufacturing, Inc.
minineey man bre.com	15 TO HOW HAIVEST TOUG		eaniestine, er teeser		copyright o zooo nimeey market manadetaring, me.

7670

7400

7300

# APPLICATIONS

• Hospitality | Multifamily | Senior Living | Student Housing | Military Housing

ITEM NUMBER

• SP-3260-C-SF



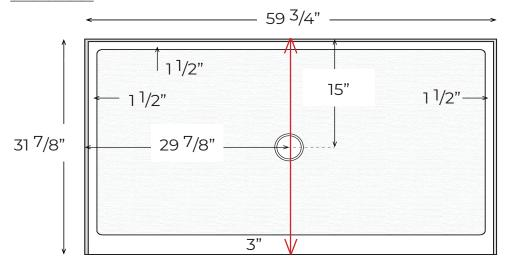
WHITE	2250
LIGHT GRAY	7256
PUTTY	7000

## SPECIAL NOTES

- Standards and Ratings:
- CSA B45-5/IAPMO Z124-2011
- MAS Certified Green. Compliant with ANSI/BIFMA X7.1 Standard
- ANSI A137.1 (average rating of 0.65)
- ANSI A326.3 (average rating of 0.72)
- ANSI/NFSI B101.3 (average rating of 0.66)
- Suggested Drains:
- Sioux Chief Mfg. model: 825-2P PVC
- Oatey part number: 42045 PVC
- Oatey part number: 42150 Brass
- NOTE: Finished product dimensions may vary +/- 1/8" from drawings
- NOTE: Drain is not included with pan

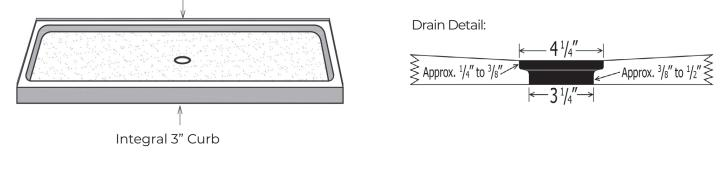


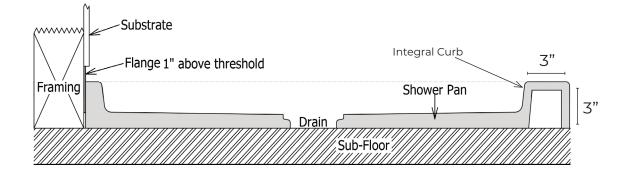
# <u>SP-3260-C-SF</u>



Finished product dimensions may vary by +/- 1/8" from drawings.

# 1" Flange Attached at Factory Back & Sides





# **REV:** 11.04.21