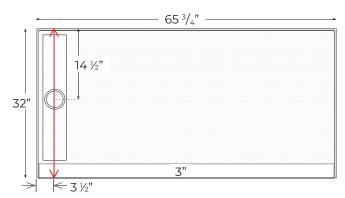
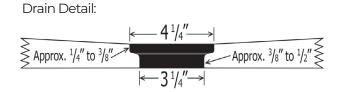


## TD-32-ADJ-66"-OS/SF-L

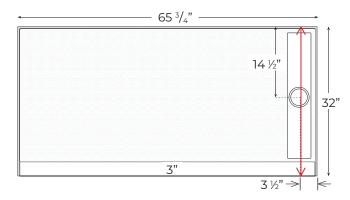


Finished product dimensions may vary by +/- 1/8" from drawings.

## 4" Flange Attached 4" Flange at Factory Attached at Factory 4" Flange Attached Integral 3" Curb at Factory

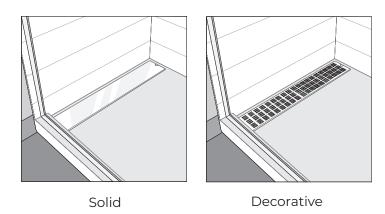


## TD-32-ADJ-66"-OS/SF-R



Finished product dimensions may vary by +/- 1/8" from drawings.

## **Drain Cover Options**



For an additional charge, Powder Coating options are available. Please contact our sales associates for more information.

